# robern

## VM12H1D18F Cartesian... - Specification Sheet

### Features

- Modular Vanity Build arrays both stacked and ganged
- Mates to both H1D18 (7.5" high) & H2D18 (15" high) Series
- Handleless ergonomic continuous drawer
- Includes 4 glass organizing bins

#### Construction

- All aluminum and glass construction designed for disassembly and recycle, aluminum structural frame and drawer sides, glass drawer fronts, and safety backed glass drawer bottom
- Heavy duty, full extension, soft close drawers slides
- Constructed for wall hanging loads with stone tops
- Glass fronts and optional side kits are replaceable
- Includes installation hardware using secure structural bolts
- Glass side kits sold separately

#### Codes/Standards Applicable

• Night Light Option is ETL certified to:

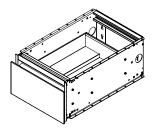
- UL 2108
- CSA Standard C22.2 No. 12

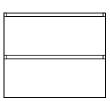
#### Dimensions

Height: 7-1/2" (191 mm) Width: 12-1/8" (308 mm) - with side kits installed Depth: 18-3/4" (476 mm)

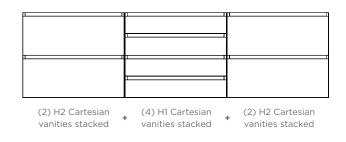
#### Options

- Integrated LED night light (L) Light bar built into top frame provides drawer illumination
- Glass finish options: Mirror, patterned glass, and back painted glass gloss or matte
- Other widths available 24" (613 mm) / 30" (765 mm) / 36" (918 mm)
- 15" (381 mm) drawer height available H2
- Larger depth available 21-3/4" (552 mm) D21





Two H2 - 15" (381 mm) Cartesian vanities stacked Total height 30" (762 mm)



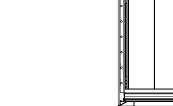
Model Number Key							
Vanity	Cartesian	Width	Height	Depth	Drawer Style	Glass Finish	Light
V	Μ	12″	H1 = 7-1/2"	D18 = 18-3/4"	F = Full Drawer	10 = Mirror	N = Base
						11 = Tinted Gray Mirror	L = Night Light
						12 = Satin Bronze	
						19 = Satin White	
						20 = Black	
						21 = White	
						22 = Beach	
						23 = Ocean	
						24 = Smoke Screen	
						25 = Silver Screen	
						26 = Matte White	
						27 = Matte Gray	
						28 = Matte Black	

#### **Electrical System**

• Night light option - 12VDC plug-in transformer Locate wall outlet as per installation instructions 209-1231

#### **Optional Accessories**

- Robern Engineered Stone Tops and porcelain sink available Assorted glass bins:
  - Divided storage (GLASSBIN6.38)
  - Medium (GLASSBIN5.25)
- Hair Styling Organizer (VAHAIRORG)
- Small (GLASSBIN3.25)
- Large (GLASSBIN8.5)



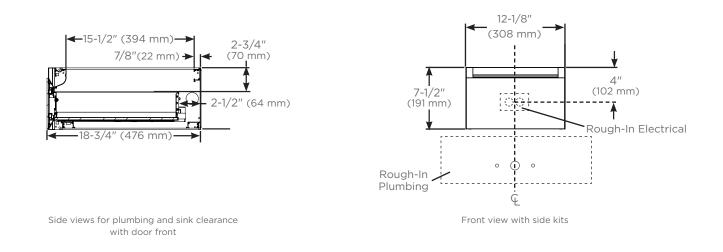
Top view for plumbing and sink clearance

10-1/2"

(267 mm)

Available in 4 heights (based on final configuration) • Side kits (Single): • 7-1/2" (VM1SKH1D18##) • 15" (VM1SKH2D18##) • 22-1/2" (VM1SKH3D18##) • 30" (VM1SKH4D18##) • Side kits (Pair): • 7-1/2" (VM2SKH1D18##) • 15" (VM2SKH2D18##) • 22-1/2" (VM2SKH3D18##) • 30" (VM2SKH4D18##) • Ganging kits: • 7-1/2" (VMGKITH1) • 15" (VMGKITH2) •22-1/2" (VMGKITH3) • 30" (VMGKITH4) • Alcove finishing kits: • 15" (VMAKITH2) • 7-1/2" (VMAKITH1) • 22-1/2" (VMAKITH3) • 30" (VMAKITH4)

**Modularity Accessories** 



#### **Installation Notes**

Install this product according to the installation guide 209-1231.

- The Robern Engineered Stone Tops and porcelain sinks are recommended for this vanity.
- Special site preparation is required. Wall bracing and Robern supplied hardware are recommended.
- If a sink will be installed, the plumbing must be roughed into the plumbing cutout area of the vanity. Refer to the sink rough-in and the vanity rough-in for proper placement. The water supply and drain lines must be installed before installing the vanity.

VM12H1D18F - Specification Sheet Page 2 of 2 229-1065\_rA\_060816

Robern, Inc | 701 N. Wilson Ave. | Bristol, PA 19007