# NAMEEK'S

#### **Features**

- Solid brass rough-in valve included.
- 8" rain shower head.
- 2-way concealed diverter (2 water outlets).
- Pressure balance cartridge.
- Ceramic disc technology.
- Sleek hand shower.
- 24" sliding rail included.
- 1/2" NPT inlets and outlets (compatible with US plumbing connections)

#### Installation

· Wall mounted installation.

#### **Included Pieces**

- 16" shower arm with flange. (Remer 343-40US-CR)
- 8" rain shower head. (Remer 356MD20)
- 2-way shower diverter with rough-in valve. (Remer N09-CR)
- Hand shower. (Remer 317DM)
- Flexible shower hose. (Remer 333CNX150-CR)
- Water connection. (Remer 309LUS-CR)
- 24" sliding rail. (Remer 311D)



## Nameek's One-Year Limited Warranty

See website for warranty information details.


## **Color/Finish Details**

Color Code Description

CR Polished Chrome

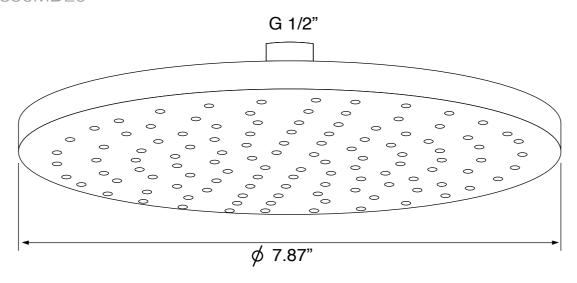
## **Shower Arm**

Remer 343-40US-CR



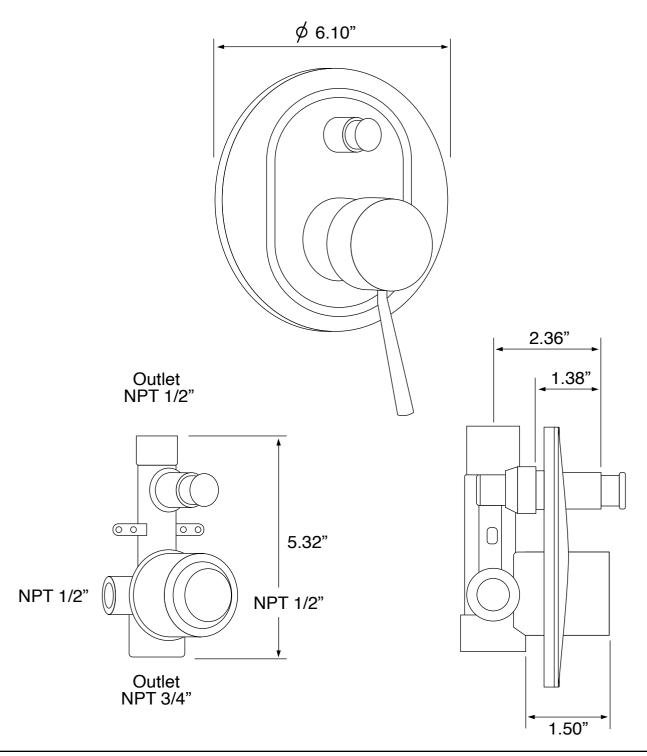
## **Rain Shower Head**

Remer 356MD20



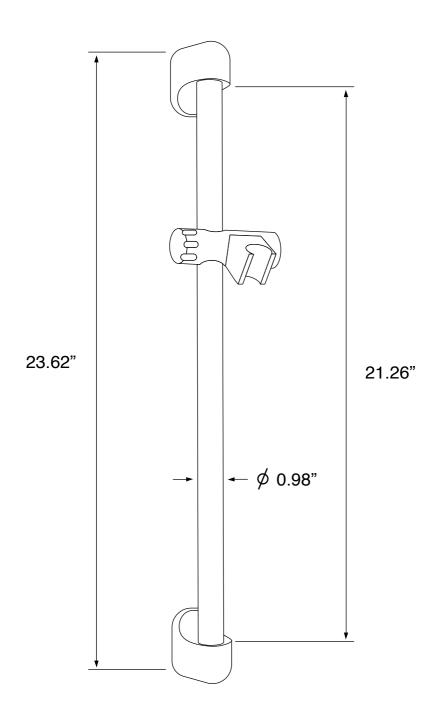
# **Shower Valve (Trim + Rough-in Valve)**

Remer N09-CR



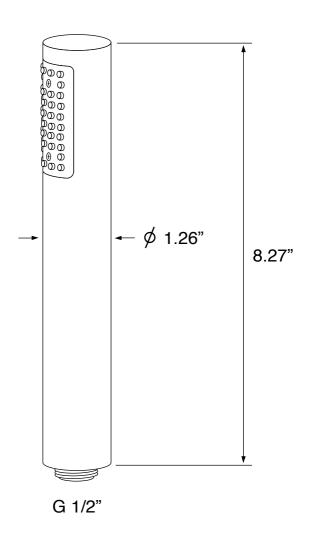
USA/Canada: 215.256.4197

# Sliding Rail Remer 311D



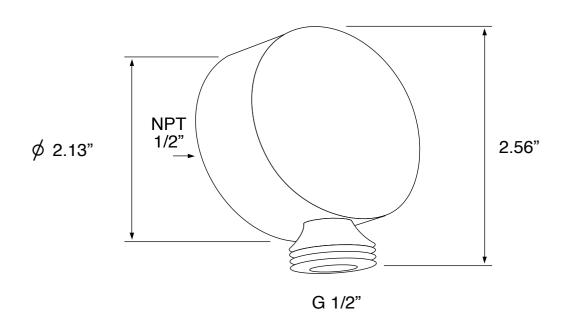
# **Hand Shower**

Remer 317DM



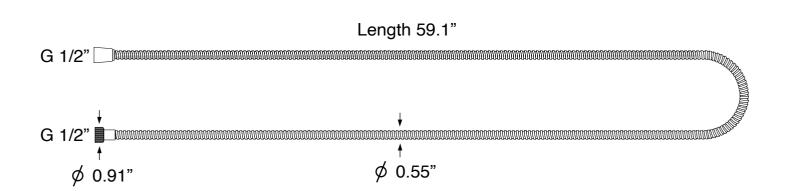
## **Water Connection**

Remer 309LUS-CR



## **Shower Hose**

Remer 333CNX150-CR







## **Technical Information**

Shower head size: 7.87"

Shower head type: Rain

Pivoting shower head: Yes

Shower arm length: 15.75"

Rough-in included: Yes

Material: Brass

ABS

Cartridge type: Pressure balance

Ceramic disc technology

Hand shower functions: Wide

### **Notes**

This item is recommended to be installed by a licensed plumber or professional only. Please ensure to observe all local and building code requirements. Shut off water supply prior to installation.

Includes mounting hardware.

USA/Canada: 215.256.4197