## NAMEEK'S

Remer SFR7036 Shower Faucet

#### Features

- Solid brass rough-in valve included.
- 8" rain shower head.
- 2-way concealed diverter (2 water outlets).
- Pressure balance cartridge.
- Ceramic disc technology.
- Sleek hand shower.
- 28" sliding rail included.
- 1/2" NPT inlets and outlets (compatible with US plumbing connections)

### Installation

• Wall mounted installation.

### **Included Pieces**


- 16" shower arm with flange. (Remer 343-40US-CR)
- 8" rain shower head. (Remer 354QI)
- 2-way shower diverter with rough-in valve. (Remer Q09US-CR)
- Hand shower. (Remer 317SQ)
- Flexible shower hose. (Remer 333CNX150-CR)
- Water connection. (Remer 309SUS-CR)
- 28" sliding rail bracket. (Remer 317S-CR)



## Nameek's One-Year Limited Warranty

See website for warranty information details.

#### **Color/Finish Details**










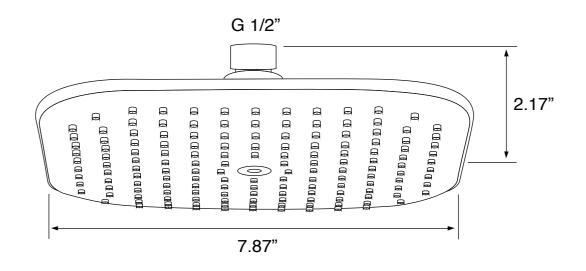
## **Shower Arm**

Remer 343-40US-CR



## **Rain Shower Head**

Remer 354QI



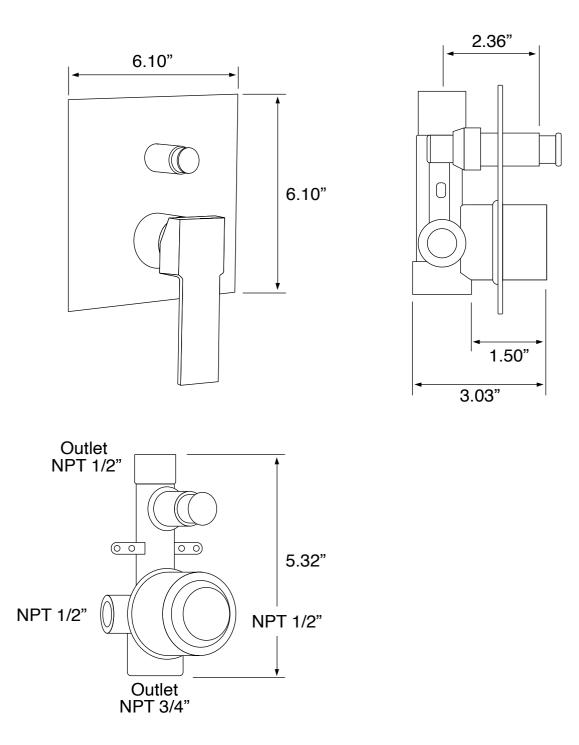




Remer SFR7036 Shower Faucet

## Shower Valve (Trim + Rough-in Valve)

Remer Q09US-CR



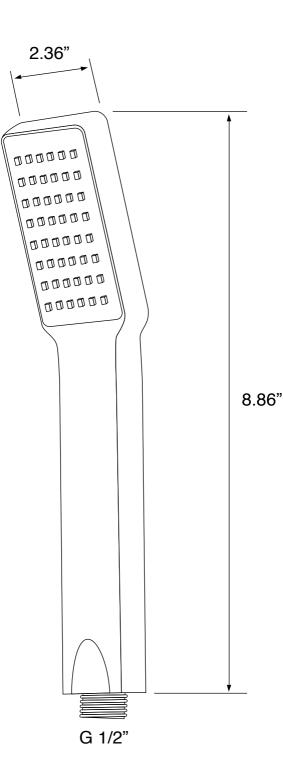






## Hand Shower

Remer 317SQ

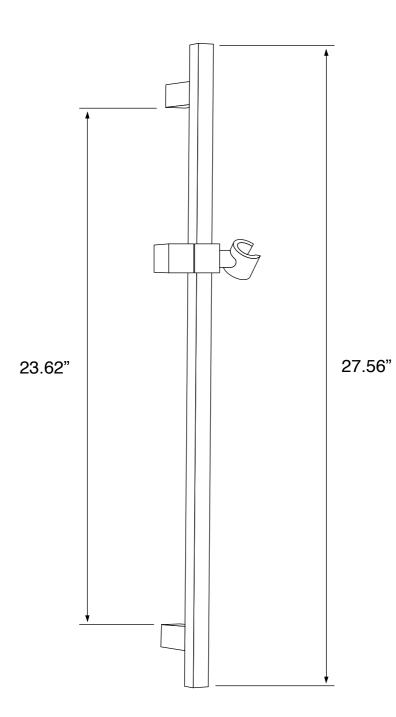








# Sliding Rail Remer 317S-CR



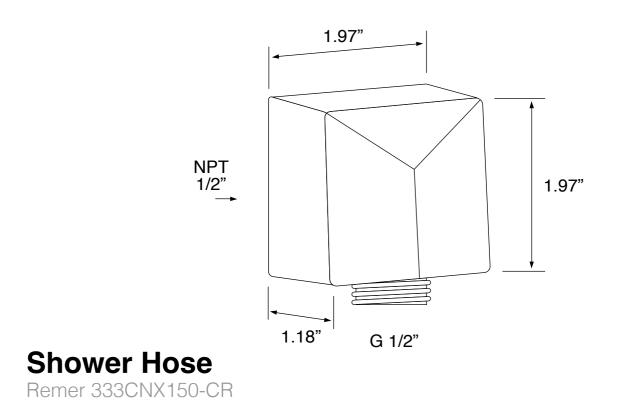


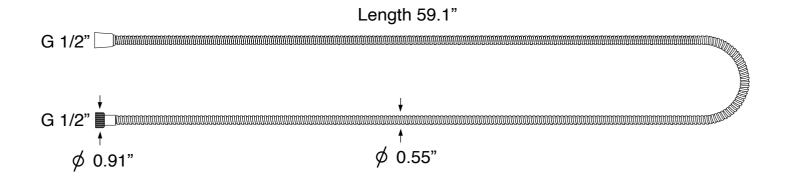




## Water Connection

Remer 309SUS-CR











#### **Technical Information**

Shower head size:	7.87"
Shower head type:	Rain
Pivoting shower head:	Yes
Shower arm length:	15.75"
Rough-in included:	Yes
Material:	Brass ABS
Cartridge type:	Pressure balance Ceramic disc technology
Hand shower functions:	Wide

#### Notes

This item is recommended to be installed by a licensed plumber or professional only. Please ensure to observe all local and building code requirements. Shut off water supply prior to installation.

Includes mounting hardware.

