

#### **Features**

- Solid brass rough-in valve included.
- 6" rain shower head.
- 2-way concealed diverter (2 water outlets).
- Pressure balance cartridge.
- Ceramic disc technology.
- Sleek hand shower.
- Hand shower mounting bracket included.
- 1/2" NPT inlets and outlets (compatible with US plumbing connections)

#### Installation

· Wall mounted installation.

#### **Included Pieces**

- Shower arm with flange. (Remer 342US-CR)
- 6" shower head. (Remer 354PL)
- 2-way shower diverter with rough-in valve. (Remer A09US-CR)
- Hand shower. (Remer 317MR)
- Flexible shower hose. (Remer 333CNX150-CR)
- Water connection. (Remer 309LUS-CR)
- Shower mounting bracket. (Remer 339SO-CR)





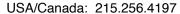
#### Nameek's One-Year Limited Warranty

See website for warranty information details.

#### Color/Finish Details

Color Code Description

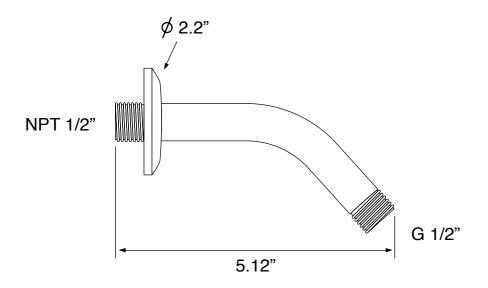
CR Polished Chrome





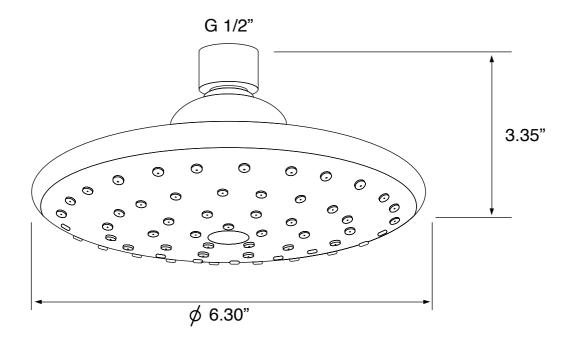
### **Shower Arm**

Remer 342US-CR



### **Rain Shower Head**

Remer 354PL

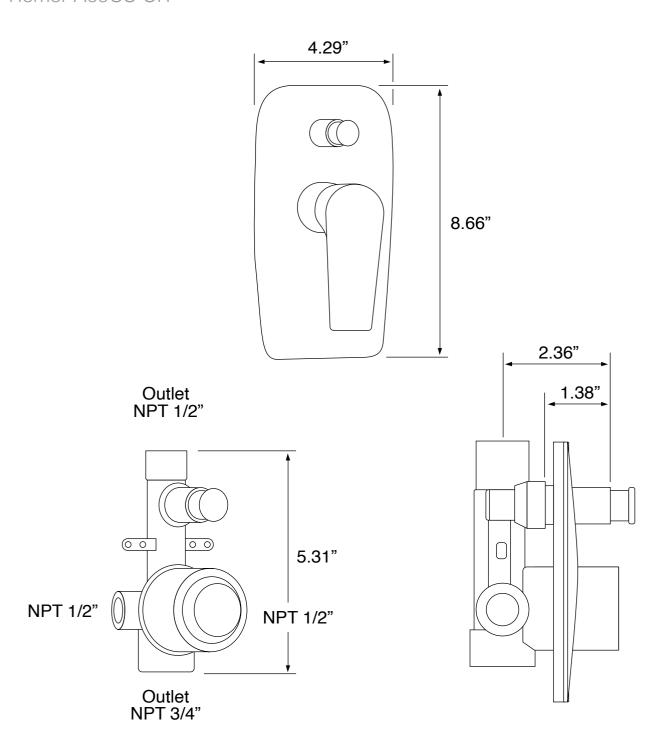


USA/Canada: 215.256.4197



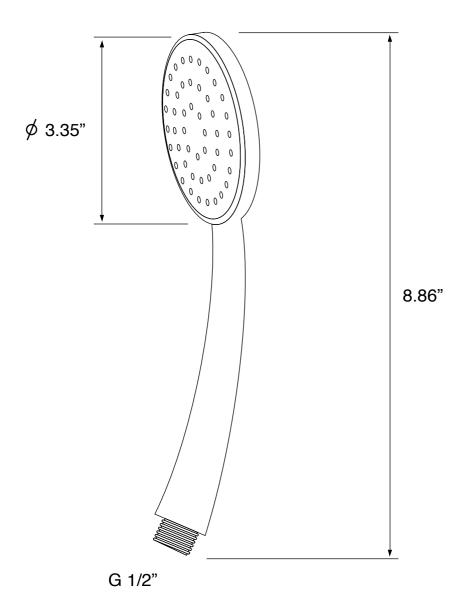
## **Shower Valve (Trim + Rough-in Valve)**

Remer A09US-CR



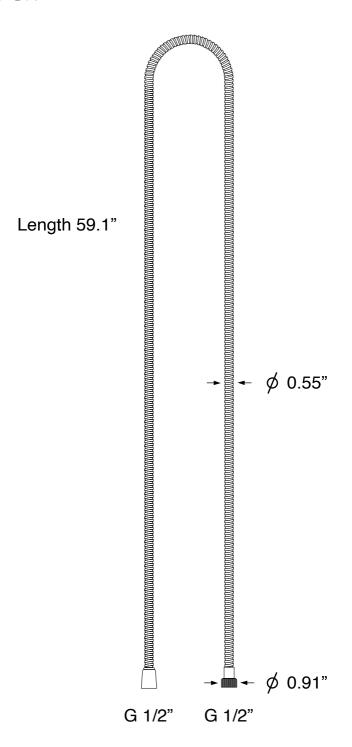
## **Hand Shower**

Remer 317MR



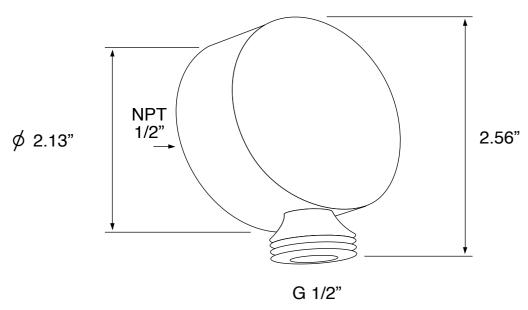
## **Shower Hose**

Remer 333CNX150-CR



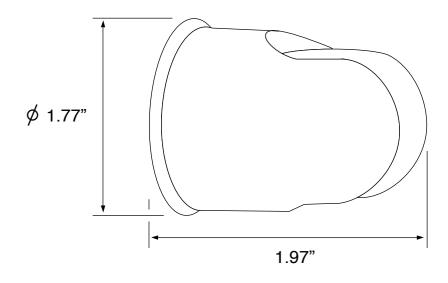
## **Water Connection**

Remer 309LUS-CR



### **Shower Bracket**

Remer 339SO-CR





#### **Technical Information**

Shower head size: 6.30"

Shower head type: Rain

Pivoting shower head: Yes

Shower arm length: 5.12"

Rough-in included: Yes

Material: Brass

ABS

Cartridge type: Pressure balance

Ceramic disc technology

Hand shower functions: Wide

#### **Notes**

This item is recommended to be installed by a licensed plumber or professional only. Please ensure to observe all local and building code requirements. Shut off water supply prior to installation.

Includes mounting hardware.

USA/Canada: 215.256.4197