

Triton® Bowe®

shelf-back bathroom sink faucet K-522T20-4AEA

Features

- 5-1/2 (140 mm) centers.
- 1-3/8 (35 mm) spout reach.
- 1/4-turn full brass ceramic valve.
- 2.0 gal/min (7.6 l/min) maximum flow rate [max at 60 psi (4.14 bar)].
- Vandal-resistant aerator.
- 2-7/16" vandal-proof metal lever handles.
- Includes grid drain and tailpiece.

Material

 Solid brass construction with thick chrome plating for rough commercial applications.

Installation

Includes yoke for shelf-back installation.

Recommended Products/Accessories

K-23726 Drain treatment K-23723 Faucet cleaner



ADA CSA B651 OBC

Codes/Standards

ASME A112.18.1/CSA B125.1 NSF/ANSI 61 NSF/ANSI 372 All applicable US Federal and State material regulations DOE - Energy Policy Act 1992 ADA ICC/ANSI A117.1 CSA B651 OBC

KOHLER® One-Year Limited Warranty

See website for detailed warranty information.

Available Colors/Finishes

Color tiles intended for reference only.

Color Code Description

CP Polished Chrome





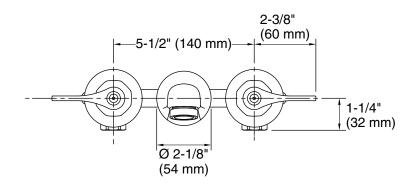
Triton® Bowe®

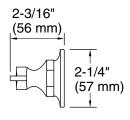
1-3/8"

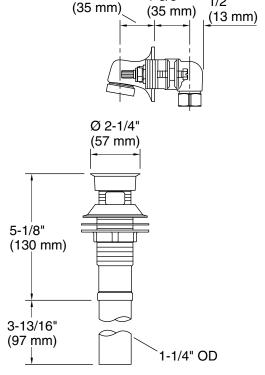
1/2"

shelf-back bathroom sink faucet K-522T20-4AEA

1-3/8"







Technical Information

All product dimensions are nominal.

Faucet:

2 gal/min (7.6 l/min) Flow rate: Pressure: 60 psi (4.1 bar) Valve body: Cast brass

Drain included: Yes

Spout:

Spout reach: 1-3/8" (34 mm) Handle clearance: 2-7/16" (62 mm)

Notes

Install this product according to the installation instructions.

ADA, OBC, CSA B651 compliant when installed to the specific requirements of these regulations.

