

D Street®

Single Handle Lavatory Wall Faucet Trim Only

Features

- · Available in 28 finishes including 13 PVD finishes
- · All brass construction
- Single handle allows for volume & temperature control at any position
- 1.2gpm (4.5 L/min) max flow rate
- · Rough valve (SHV-R) sold separately

Codes/Standards Applicable

- Product meets or exceeds the following:
- ASME A112.18.1/CSA B125.1
- NSF 61, NSF 372, CEC & DOE
- EPA WaterSense
- Commonwealth of MA
- · ADA compliant



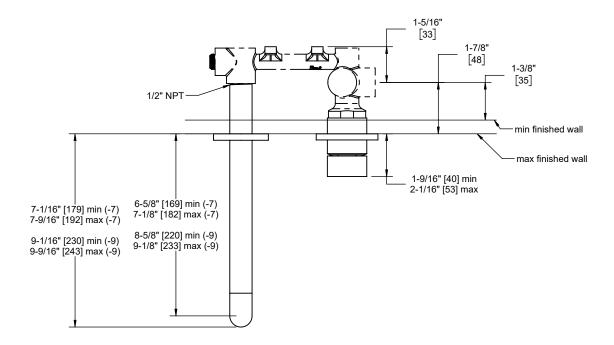


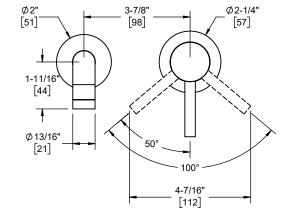
TO-V5201-7

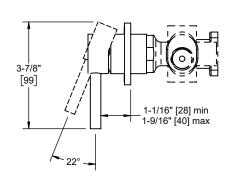
TO-V5201-9

TO-V5201-7-SN shown









Through-Hole Specifications			
Spout:	Min Ø1"	Recommended Ø1-1/4"	<u>Max</u> Ø1-5/8"
	[25]	[32]	[41]
Handle:	Ø1-5/8'	' Ø1-3/4	Ø2"
	[41]	[44]	[51]

Specifications subject to change without notice

Dimensions are inches, rounded to 1/16" [Dimensions in brackets are mm, rounded to 1mm]